

CREDIT GUARANTEE COMPANY S.A.E

A new ear and fundamental changes for CGIs. Challenges and Opportunities

EMGN Autumn Workshop – Sotugar Credit Guarantee Company Egypt Tunisia – October 2022



CGC Egypt Results - Q2'2022

Additionality / Contribution

Portfolio main features

O/T credit Portfolio

\$12.6B

O/T guarantee Portfolio

\$8.4B

Beneficiaries

176k

Default Rate

1.6%



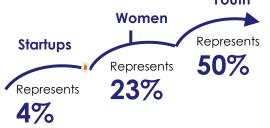
3.3%

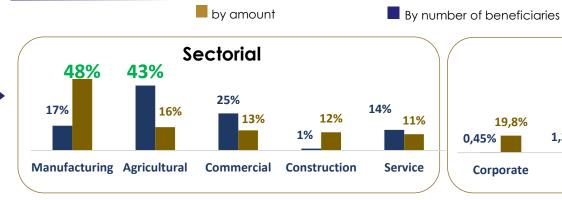
Cont. to State Budget

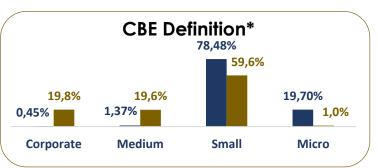
\$ 22.8 M

New Labor Opp.

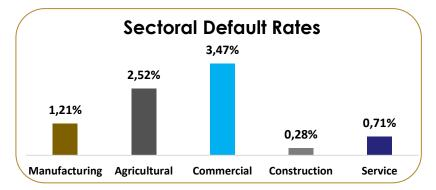
177 k

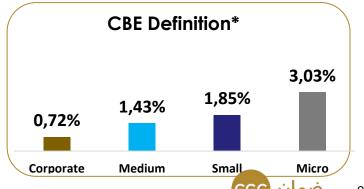






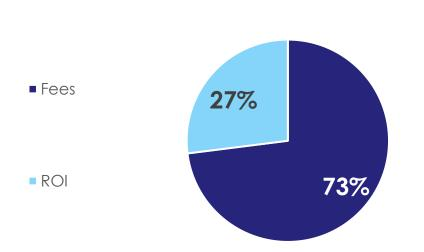
Default MAP* By amount



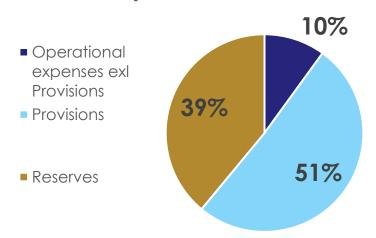


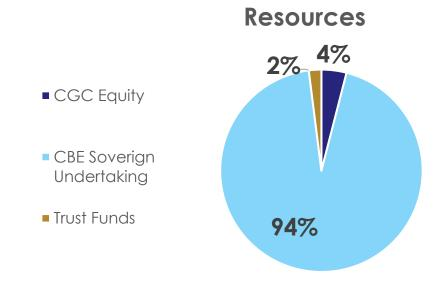
CGC Egypt Financial Ratios – Q2,2022

Revenues

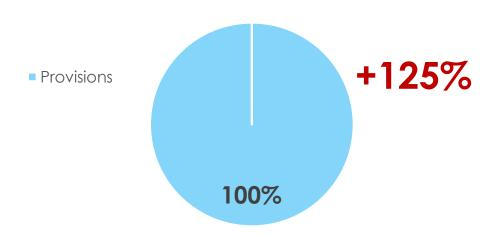


Expenses / Revenue Ratio





Provisions (off / on B/S)



Thank you



شركة ضمان مخاطر الائتمان شمم CREDIT GUARANTEE COMPANY S.A.E